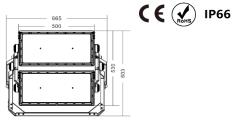
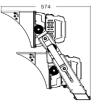
RIDILUX







▼ Charaterastic

Illuminate Your Space with Confidence:

1.Sleek & Durable Design: Modern industrial aesthetic with a high-strength, impact-resistant aluminum body ensures a long-lasting impression.

2.Advanced Thermal Management: Isolated dual-cavity design and independent radiator keep LEDs cool for optimal performance and longevity.

3.Exceptional Efficiency & Reliability: High-voltage isolated drive prevents flickering and damage from voltage fluctuations, while high-efficiency LEDs provide superior brightness, energy savings, and slow brightness decay over time.

Pole mounting or wall mounting
Working temperature is -50°C to 70°C

▼ Application

I+Outdoor Occasion such as stadium/sport, wharve, airport and etc.

▼ "Non-dim/dim" and "Mono/Tunable white/chromatic" is availble, PIs confirm before ordering.

	011/055		
Mono	ON/OFF	0-10V	DALI

▼ Technical Data

Model	SIZE (mm)	POWER (W/M)	CRI	ССТ (К)	LUMINOUS	VOLT	Control	Beam Angle	PF	N.W	
SL-01B	665X574X603mm	1000 W	>80	2700-5700K	145000 LM	100-277V AC	On/Off or Dim	15/30/45/60/120°	> 95	25.80 kgs	
I + Notes: 1. Finish: Black, and customized RAL available											

2. It can be changed into 4 basic combinations from 500W-2000W.


Simulation

Project





Photometric curve



LED SPORT LIGHT