



▼ Charaterastic

Unmatched LED Powerhouse:

- 1.Unmatched Brightness & Distance: Ultra-powerful LEDs (10° 80° beams) illuminate up to 1 mile, surpassing traditional 600-2000W metal halide lamps.
- 2. Efficient Coverage: Advanced optics ensure even light distribution across large areas, minimizing light spill and fixture needs.
- 3.Effortless Setup: Compact design with laser aiming technology simplifies installation. 4.U bracket for Easily to installation and maintenance

- + Pole mounting or wall mounting+ Working temperature is -50°C to 70°C

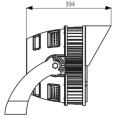




▼ Application

I +Outdoor Occasion such as stadium/sport, wharve, airport and etc.





"Non-dim/dim" and "Mono/Tunable white/chromatic" is availble, PIs confirm before ordering.



ON/OFF 0-10V **DALI**

▼ Technical Data

Model	SIZE (mm)	POWER (W/M)	CRI	сст (к)	LUMINOUS	VOLT	Control	Beam Angle	PF	N.W
SL-02A-300	381X394mm	300 W	>70	3000-5700K	42000 LM	AC90-305V	On/Off or Dim	10/20/30/40/80°	>0.95	13.60 kgs
SL-02A-400	381X394mm	400 W	>70	3000-5700K	56000 LM	AC90-305V	On/Off or Dim	10/20/30/40/80°	>0.95	13.60 kgs
SL-02A-500	381X394mm	500 W	>70	3000-5700K	70000 LM	AC90-305V	On/Off or Dim	10/20/30/40/80°	>0.95	13.60 kgs

- ⊺ + Notes:
 - Finish: Black, and customized RAL available
- 2. It has two size with 5 different watt from 300W-1000W.


▼ Simulation


▼ Project




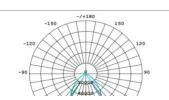


Photometric curve











LED SPORT LIGHT

